

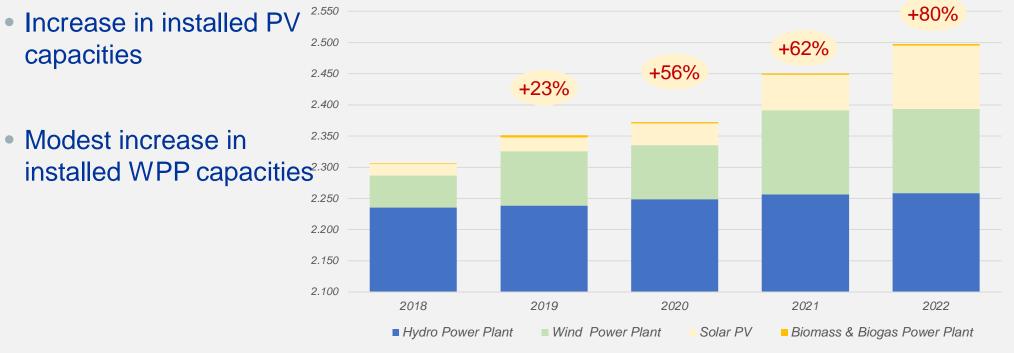
PRESENTATION OF COUNTRY REPORTS BOSNIA AND HERZEGOVINA

Mirsad Šabanović Energy Consultant, IENE Partner Bosnia and Herzegovina

ELECTRICITY

 The modest increase in Installed capacities (MW) installed capacities +1,0% 4.656 +1,7% Significant share of TPP in the total installed 4.608 capacities +0,5% 4.531 4.508 Share of TPP 46% 44% 46% 45% 2019 2020 2021 2022

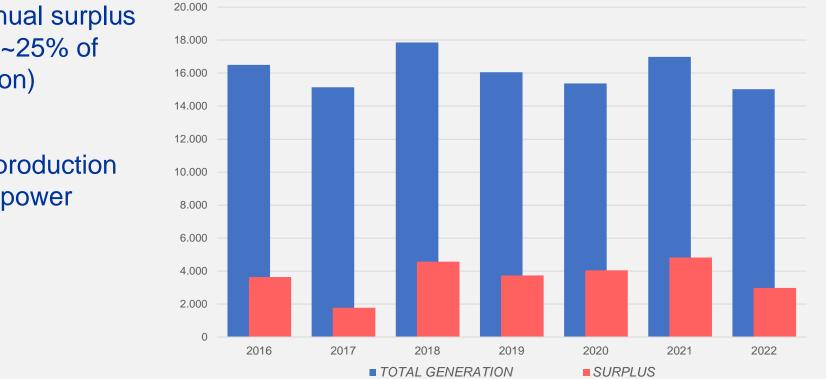
ELECTRICITY - RES



RES INSTALLED CAPACITIES (MW)

Source: Annual report 2022, SERC,

ELECTRICITY - BALANCE



- Continual annual surplus of electricity (~25% of total generation)
- Decrease in production from thermal power plants

NECP - NEW POWER GENERATION FACILITIES UNTIL 2030.

Thermal power plants:

- Decommissioning of 410 MW.
- No new fossil fuel power plants.
- Converting individual blocks to biomass

Renewable energy sources:

- Commissioning of over 2.000 MW on renewable sources.
- The largest increase in photovoltaic power plants of over 1.500 MW

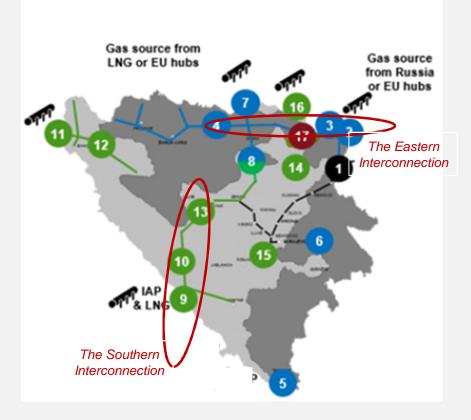
KEY POLICIES AND MEASURES UNTIL 2030.

Reduction of GHG emissions

- Increased share of renewable sources
- Increased energy efficiency measures
- Adoption of the necessary legal framework and strategic documents
- Establishment of an organized electricity and natural gas market
- Establishment of greenhouse gas emissions trading schemes (EU ETS)
- Establishment of the Guarantee of Origin system
- Implementation of a just transition in coal regions
- Rationalization of administrative procedures
- Increased flexibility of the system and infrastructure
- Intensified research and strengthened competitiveness

GAS

- There is only one gas interconnection between BiH with neighboring countries
- Political prerequisites have been created within BiH for the start of activities on the establishment of new gas interconnections
 - The Eastern interconnection
 - The Southern Interconnection



THANK YOU !

Source: Presentation "Integrated energy and climate plan of BiH", MOFTER, 2023